

W W W . O P T I M U S L E A R N I N G S C H O O L . C O M



MANUAL

contents

INTRODUCTION
GETTING STARTED02
SIGNING IN
PROFILE
CLASS SCHEDULE / HOMEWORK
TEACHER EVALUATION



Welcome to Optimus Learning School! This guide will provide you with step-by-step procedures on how to navigate and use our online system. This guide will show you how to log into and access information through the Optimus website.

We hope this guide will provide clear instructions on how to use our online system.

introduction

Through our website, students have a convenient way to stay informed about their schedule at Optimus. When students access their account they can:

View their monthly schedule.

Click the day their class and see the whole class description, attendance, homework, academic status, behavior status and individual comments.

View their invoice.



getting started

When you first enroll at Optimus, you will receive a username and password. Your username and password are your credentials to access our online system. In addition to accessing our online system, your username and password will also provide you access to our mobile app (MyOLS). If you did not receive a username and password, please email info@ols.edu.



signing in

For the purpose of this manual, the student is Sally Brown.

username: sallybrown@ols.edu password: ols

1. Go to www.optimuslearningschool.com

2. Click the "Sign In" button on the right side of the homepage.





3. You will then be redirected to the "Sign In" Page.

	SIG	NIN	-	
1	e-mail			
8	Password			
Stay	signed in			
		Sign	In	

4. Enter your username and password.

SIGN IN	
sallybrown@ols.edu	
Stay signed in	



5. You will then be redirected to the "Control Center."

lome > Control Center			Sally Logout
Control Center			
Profile	Class Schedule / Homework	Teacher Evaluation	
Placement Test	Invoice		

The Control Center is the main page where you can access the following:

Profile

Class Schedule / Homework Teacher Evaluation Placement Test Invoice



profile

1. Select "Profile" in the Control Center.

Home > Control Center			
Control Center			
Profile	Class Schedule / Homework	Teacher Evaluation	

2. You will then be redirected to your profile page.

The profile page contains your information. Please review the information and if edits need to be made,

please email, mfung@ols.edu.

OLS Member Profile

Edit

Phone 2				
Address	123 Peanuts Avenue			
School	Brea Elementary Olinda			
Country of Citizenship	U.S.A.			
Start Time	2018-04-20			
End Time	0000-00-00			
Position	Student			
Туре	After School			
How did you hear about Optimus Learning School?				
What is your reason for taking this course and what are your future plans?				
What's your reason for leaving?				
Director's Message)ag	

3. To return to the Control Center, select "Control Center" on the left side of the page.

Home > Control Center > Member Control Center > Member Control Center > Member Edit		Sally Logout
Name	Sally Brown	
Grade	1st	

4. You will be redirected to the Control Center



class schedule /

homework

1. Select "Class schedule / homework " in the Control Center.

Home > Control Center			Sally Logout
Control Center			
Profile	Class Schedule / Homework	Teacher Evaluation	
Placement Test	Invoice		

2. You will then be redirected to the Faculty/ Student Schedule page.

Faculty / Student Schedule

Previous 2018 April Next >			2018 April			< Previous
Sun Mon Tue Wed Thu Fri Sat	Fri	Thu	Wed	Tue	Mon	Sun
2 3 4 5 6 7 15:30~18:30 15:30~18:30 Homework Club- Homework Club- elementary (k-1st) homework Homework Club- elementary (k-1st) homework elementary (k-1st) homework Formation of the second homework Formatio homework Formatio homework </td <td>6</td> <td>5</td> <td>15:30~18:30 Homework Club- elementary (k-1st) homework</td> <td>3</td> <td>15:30~18:30 Homework Club- elementary (k-1st) homework</td> <td></td>	6	5	15:30~18:30 Homework Club- elementary (k-1st) homework	3	15:30~18:30 Homework Club- elementary (k-1st) homework	
9 10 11 12 13 14 15:30~18:30 15:30~18:30 Homework Club- elementary (k-1st) homework Homework Club- elementary (k-1st) homework 13 14 Nguyen, Michelle Nguyen, Michelle Nguyen, Michelle 13 14	13	12	15:30~18:30 Homework Club- elementary (k-1st) homework	10	15:30~18:30 Homework Club- elementary (k-1st) homework	
16 17 18 19 20 21 15:30~18:30 15:30~18:30 Homework Club- elementary (k-1st) Homework Club- elementary (k-1st) Homework Club- elementary (k-1st) Homework Homework Nguyen, Michelle Nguyen, Michelle Nguyen, Michelle Homework Homework	20	19	15:30~18:30 Homework Club- elementary (k-1st) homework	17	15:30~18:30 Homework Club- elementary (k-1st) homework	5
23 24 25 26 27 28 15:30~18:30 15:30~18:30 Homework Club- elementary (k-1st) homework Homework Club- elementary (k-1st) homework Homework Club- elementary (k-1st) homework Homework Club- elementary (k-1st) Homework	27	26	15:30~18:30 Homework Club- elementary (k-1st) homework	24	15:30~18:30 Homework Club- elementary (k-1st) homework	2
30 15:30~18:30 Homework Club- elementary (k-1st) homework					15:30~18:30 Homework Club- elementary (k-1st)	9

3. Here you will be able to view your monthly schedule of classes you are enrolled in.

4. Select the class that you would like to view.

For Sally Brown, we would like to see the details for her Homework Club on Wednesday, April 23rd. Therefore, we will select that class on that specific date.



	homework Nguyen, Michelle		elementary (k-1 homework Nguyen, 7			
5	16 15:30~18:30 Homework Club- elementary (k-1st) homework Nguyen, Michelle	17	 18:30 nework Club- lementary (k-1st) homework Nguyen, Michelle 	19	20	21
2	23 15:30~18:30 Homework Club- elementary (k-1st) homework Nguyen, Michelle)	25 15:30~18:30 Homework Club- elementary (k-1st) homework Nguyen, Michelle	26	27	28
9	30 15:30~18:30 Homework Club- elementary (k-1st) homework Nguyen, Michelle					



5. After making your selection, you will be directed to an "OLS Class" page providing the details for the date you had selected.

For Sally Brown, we are directed to the details pertaining to her, Wednesday, April 23rd- Homework Club.

OLS Class

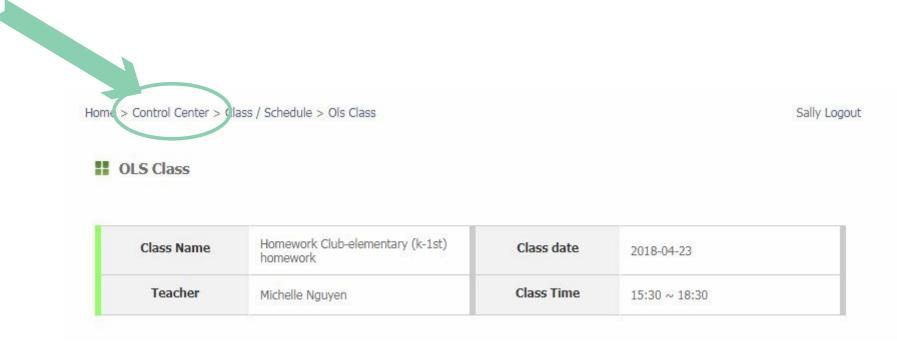
Homework Club	Challenberry and an	math and writing worksh		2018-04-23
Class Topic	Class Description			Date
Teacher	Michelle Nguyen	Class Time	15:30 ~ 18:30	
Class Name	Homework Club-elementary (k-1st) homework	Class date	2018-04-23	

School Homework	Academic / Behavior	Attendance
Finished	Doing Well Satisfactory	Att Abs Tar
		Comments :
and was able to do some extra math p		Comments :

Here you will be able to view the class topic, class description, academic status, behavior status, homework status and any comments left by the instructor.



6. To return to the Control Center, select "Control Center" on the left side of the page.



7. You will be redirected to the Control Center



teacher evaluation

1. Select "Teacher Evaluation " in the Control Center.

lome > Control Center			Sally Logout
Control Center			
Profile	Class Schedule / Homework	Teacher Evaluation	
Placement Test	Invoice		

2. You will be redirected to the OLS

Student Course Evaluation page.

Home > Control Center > OLS Student Course Evaluation

Sally Logout

OLS Student Course Evaluation

Thank you for attending Optimus Learning School. We want your opinions so we can better serve you. The information you give us is confidential, so please be honest. Please circle a number to each category based on your experience with the class. A "5" is the best and means you strongly agree; a "1" is the worst and means you strongly disagree.

Instructor v	Course Taken	Courses V	-	
1. My teacher starts class on time.	No 1020304	l⊕5⊚ Yes		
2. My teacher treats all students fairly.	1_2_3_2	10 ⁵ 0		
3. My teacher makes me want to learn.	1_2_3_2	50		
4. My teacher is well organized and prepared.	1_2_3_4	l⊙5⊙		
5. My teacher speaks clearly and explains the material well.	1_2_3_4	l⊙5⊙		
6. My teacher uses the textbook effectively.	1_2_3_4	l⊙5⊙		
7. I will recommend this class to friends.	1_2_3_2	l⊙5⊙		
8. My teacher is one of the best I have ever had.	1_2_3_4	l⊙5⊙		
9. Teacher introduced and wrapped up lesson effectively.	1_2_3_4	l⊙5⊙		
10. Teacher was enthusiastic and alert.	1_2_3_4	l⊙5⊙		
11. Teacher praised and encouraged students.	1_2_3_2	l⊙5⊙		
Any Additional comments about your class?				
	Submit		-	
	<u> </u>	na	бЬ	
			5	

Here you will be able to fill out an evaluation based on your experience with a specific class.

3. Select the instructor and the specific course that you would like to submit an evaluation from the drop-down menus.

ank you for an ending Unitings to	earning School. We want your opi	nions so we can better serve v	ou. The information
u give us is confidential, so pleas	e be honest. Please circle a numb ns you strongly agree; a "1" is the	er to each category based on y	our experience with
Instructor	elect 🔻	Course Taken	Courses V

For the purposes of this manual, the instructor we have selected is "Miss Melissa" and the course selected is "Arts-after school F 3."

Thank you for	attending Optimus	Learning Sch	ool. We want y	our opinions so we can	better serve you. The i	nfe
you give us is the class. A "5"	confidential, so plea " is the best and me	ase be honest eans you stro	t. Please circle a ngly agree; a "1	a number to each categ I" is the worst and mea	ory based on your expension of the second strongly disc	, it
			Course			
Instructor	Miss Melissa	v	Taken	Arts-after school F 3		



4. After making your selections, please fill out the evaluation by utilizing the numeric scale in which a "5" is the best and means you strongly agree; a "1" is the worst and means you strongly disagree.
You may also submit any additional comments in the text box below the evaluation form.

	ourse aken	Arts-after schoo	IF3		
. My teacher starts class on time.			No	1_2_3_4_5	Yes
. My teacher treats all students fairly.		1_2_3_4_5.			
. My teacher makes me want to learn.		1_2_3_4_5.	0		
. My teacher is well organized and prepared.	1_2_3_4_5				
. My teacher speaks clearly and explains the material	1 2 3 4 5				
. My teacher uses the textbook effectively.				1_2_3_4_5.	
. I will recommend this class to friends.				1_2_3_4_5.	02
. My teacher is one of the best I have ever had.				1_2_3_4_5.	
. Teacher introduced and wrapped up lesson effective	ely.			1_2_3_4_5.	0;
0. Teacher was enthusiastic and alert.				1_2_3_4_5.	0.
1. Teacher praised and encouraged students.			0	1_2_3_4_5.	0



5. When you have finished filling out the evaluation, select "Submit."



6. You will then be redirected to the "OLS Student Course Evaluation Completed" page. Here you will see a message confirming your submission.

Home > Control Center > OLS Student Course Evaluation > OLS Student Course Evaluation Completed

Sally Logout

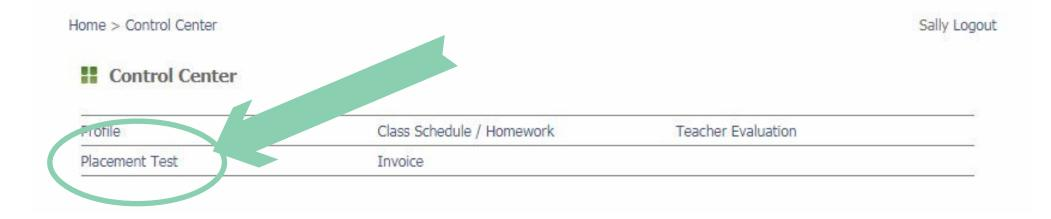
OLS Student Course Evaluation Completed

Thanks for your evaluation!

Another EvaluationBack to Control Center

7. Select "Back to Control Center" to be redirected to the Control Center.

placement test



The Placement Test selection is utilized by Optimus to administer placement/assessment

tests. Tests are only released by Optimus. If you wish to review the results of your tests, please contact info@ols.edu.

invoice

1. Select "Invoice" in the Control Center.



2. You will then be redirected to the OLS Invoice / Receipt page.

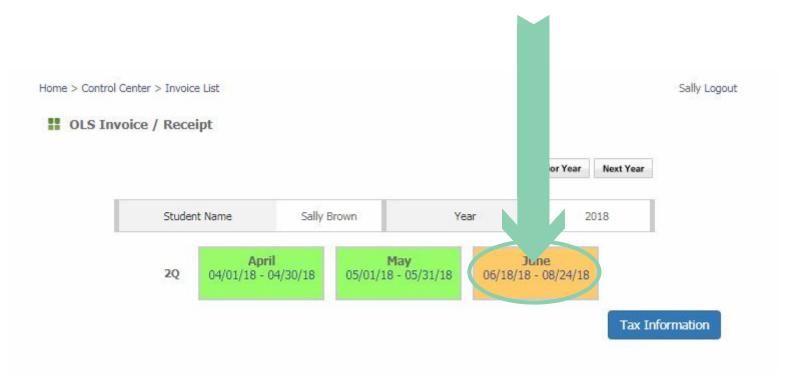
ome > Control C	Center > Invoid	e List						Sally Logout
OLS Inv	oice / Rece	eipt						
							Prior Year Next Year	
	Stude	nt <mark>Name</mark>	Sally E	Brown	Ye	ar	2018	
	2Q	Api 04/01/18 -	ril 04/30/18		flay - 05/31/18		June 8 - 08/24/18	
							Тах	Information

From this page, you may access your monthly invoice and tax information.

A green box indicates that you have paid your invoice and an orange box indicates that your invoice has not been paid.

3. Select the month you would like to view your invoice for.

For the purpose of this manual, we will select "06/18/18 - 08/24/18."



4. You will then be redirected to the OLS Invoice page. Here you will be able to view your invoice.

II OLS Invoice

(s)	Optimus Learning School SAT AP BOOK MATH AFTER SCHOOL
J	www.optimuslearningschool.com
	451 W. Lambert Rd. Suite 206
	Brea, CA 92821

Tel. 714-990-9902

Period :	Jun 18, 2018 ~ Aug 24, 2018
Invoice# :	8269
Paid By :	

IN	/OICE	
Student Name	Sally Brown	
Invoice Date	Jun 18, 2018	
Tuition Due Date	Jun 17, 2018	
Total Tuition Due	\$160	

Student Name :	Sally Brown	
Address :	123 Peanuts Avenue Tel. 714-555-5555	

Amount	Monthly Tuition	Hourly Tuition	Hours	Day	Date	Class Name
\$160	\$160		3:30 ~ 4:30 pm	Tue	2018-07-03	Book Club
			3:30 ~ 4:30 pm	Tue	2018-07-10	03rd (2017-2018) T 3:30-4:30
			3:30 ~ 4:30 pm	Tue	2018-07-17	CONTRACTOR OF T
			3:30 ~ 4:30 pm	Tue	2018-07-24	
	\$0		3:30 ~ 4:30 pm	Tue	2018-07-31	
			3:30 ~ 4:30 pm	Tue	2018-08-07	
			3:30 ~ 4:30 pm	Tue	2018- <mark>0</mark> 8-14	
			3:30 ~ 4:30 pm	Tue	2018-08-21	
\$0			09:00 ~ 10:00 am	Mon	2018-07-02	Book Club
			09:00 ~ 10:00 am	Mon	2018-07-09	02nd (2017-2018) Summer 2018
			09:00 ~ 10:00 am	Mon	2018-07-16	
			09:00 ~ 10:00 am	Mon	2018-07-23	
			09:00 ~ 10:00 am	Mon	2018-07-30	
			09:00 ~ 10:00 am	Mon	2018-08-06	
			09:00 ~ 10:00 am	Mon	2018-08-13	
			09:00 ~ 10:00 am	Mon	2018-08-20	
\$160	Subtotal					

T. . . I

Total \$160

page 18

Please make all checks payable to Optimus Learning School. If you have any questions concerning this invoice, please contact us.

THANK YOU FOR YOUR TRUST!



tax information

1. Select "Invoice" in the Control Center.

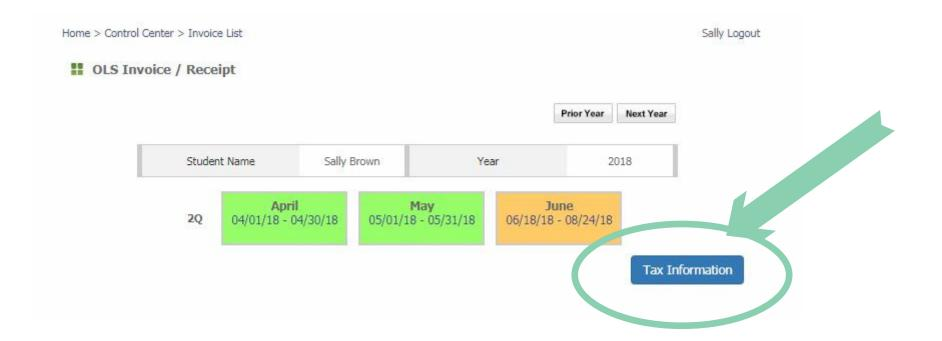
Home > Control Center				Sally Logout
Control Center				
Profile	Class Sched	work	Teacher Evaluation	
Placement Test	Invoice			

2. You will then be redirected to the OLS Invoice / Receipt page.

Home > Control Cer	nter > Invoid	te List						Sally Logout
II OLS Invoi	ce / Rece	eipt						
							Prior Year Next Year	
	Stude	nt Name	Sally E	Brown	Yea	ar	2018	I
	2Q	Apr 04/01/18 -	il 04/30/18	05/01/1	May 18 - 05/31/18	Jur 06/18/18 -		
							Tax I	nformation



3. Select "Tax Information."



4. You will then be redirected to the Tax Information page.

Sally Logout

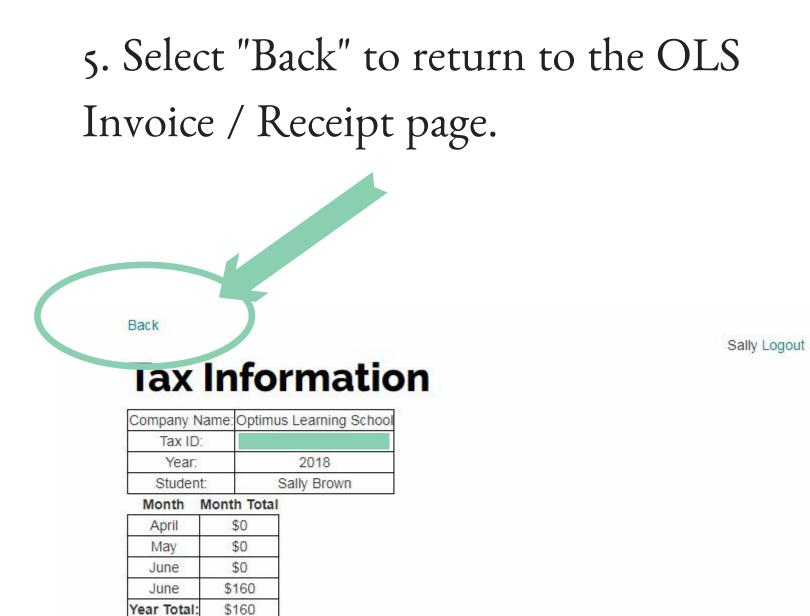
Tax Information

Company Name:	Optimus Learning Schoo
Tax ID:	
Year:	2018
Student:	Sally Brown

Month Month Total

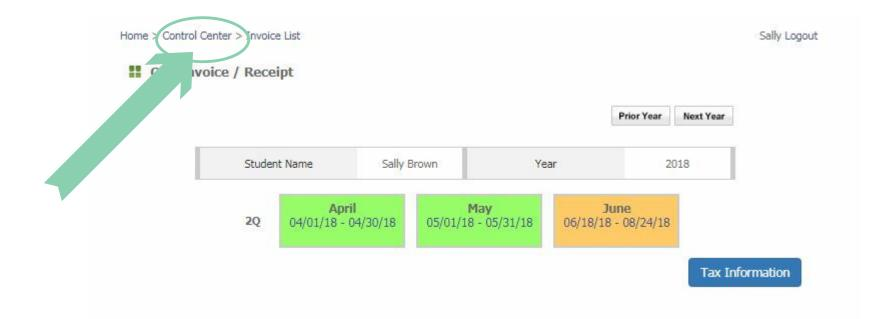
April	\$0	
May	\$0	
June	\$0	
June	\$160	1
Year Total:	\$160	





6. You will then be redirected to the OLSInvoice / Receipt page.

7. To return to the Control Center, select"Control Center" at the top left.

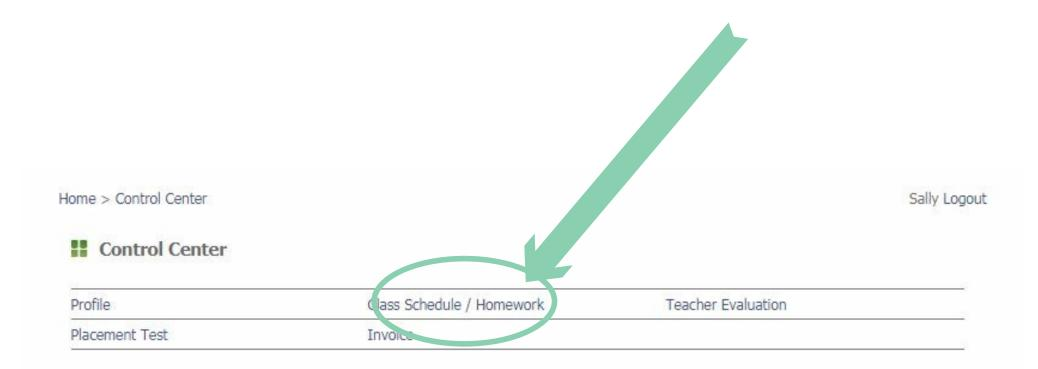




how to access your book club

homework

1. Select "Class Schedule / Homework" from the Control Center.





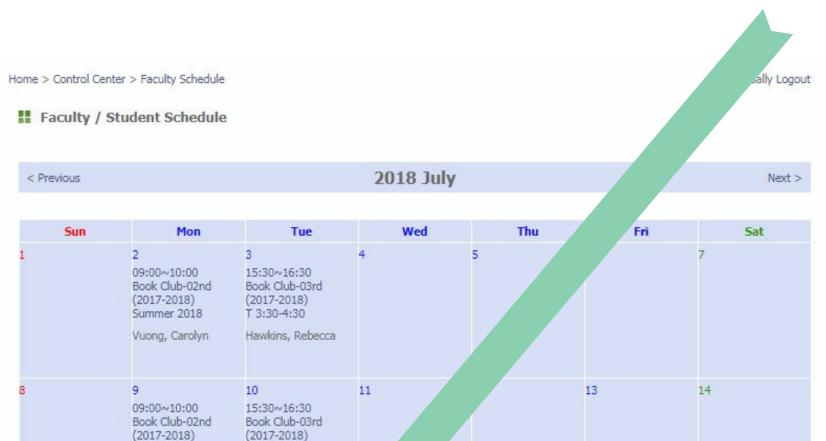
You will be redirected to the Faculty / Student Schedule page.

< Previous			2018 Ju	ly		Next >
Sun	Mon	Tue	Wed	Thu	Fri	Sat
	2 09:00~10:00 Book Club-02nd (2017-2018) Summer 2018 Vuong, Carolyn	3 15:30~16:30 Book Club-03rd (2017-2018) T 3:30-4:30 Hawkins, Rebecca	4	5	6	7
	9	10	11	12	13	14
	09:00~10:00 Book Club-02nd (2017-2018) Summer 2018 Vuong, Carolyn	15:30~16:30 Book Club-03rd (2017-2018) T 3:30-4:30 Hawkins, Rebecca				
5	16	17	18	19	20	21
	09:00~10:00 Book Club-02nd (2017-2018) Summer 2018 Vuong, Carolyn	15:30~16:30 Book Club-03rd (2017-2018) T 3:30-4:30 Hawkins, Rebecca				
2	23	24	25	26	27	28
	09:00~10:00 Book Club-02nd (2017-2018) Summer 2018 Vuong, Carolyn	15:30~16:30 Book Club-03rd (2017-2018) T 3:30-4:30 Hawkins, Rebecca				
9	30	31				
	09:00~10:00 Book Club-02nd (2017-2018) Summer 2018 Vuong, Carolyn	15:30~16:30 Book Club-03rd (2017-2018) T 3:30-4:30 Hawkins, Rebecca				



3. Go to the date of the class and select the specific class.

For the purpose of this manual, we will select the date of Tuesday, July 17th and select the class "15:30 ~ 16:30 Book Club-03rd (2017-2018) T 3:30-4:30"



	(2017-2018) Summer 2018 Vuong, Carolyn	(2017-2018) T 3:30-4:30 Hawkins, Rebecca				
15	16 09:00~10:00 Book Club-02 id (2017-2018) Summer 201 Vuong, Caroly i	17 15:30~16:30 Book Club-03rd (2017-2018) T 3:30-4:30 Hawkins, Rebecca		19	20	21
22	23 09:00~10:00 Book Club-02nd (2017-2018) Summer 2018 Vuong, Carolyn	15:30~16:30 Book Club-03rd (2017-2018) T 3:30-4:30 Hawkins, Rebecca	25	26	27	28
29	30 09:00~10:00 Book Club-02nd (2017-2018) Summer 2018 Vuong, Carolyn	31 15:30~16:30 Book Club-03rd (2017-2018) T 3:30-4:30 Hawkins, Rebecca				
						Total = 10 hr



4. You will then be redirected to an OLS Class page.

5. Select the "Next Week's Homework" button.



OLS Class				
Class Name Br	ord (2017-2018) T 3:30-	Class date	2018-07-17	
Teacher	a Hawkins	Class Time	15:30 ~ 16:30	
Next Week's Homework	West.			
Book Title	Class Description We went over the read for the book, The Door			Date
	have enough time to ta over the vocabulary be more books.	ake a vocabulary quiz o	or go	
	Next Books in Order:			
The Door in the Wall	The Boxcar Children # Warner There's a Boy in the Gi Sachar	151	r.	2018-07-1
	The Wild Robot by Pet Fortunately, the Milk b The Phantom Tollbooth	y Neil Gaiman	1	



A new window will appear on the page that contains the homework.

6. Select "Open" next to the assignment that you wish to complete.

Teacher	Rebecca Hawkins	Class	Book Club-03rd (2017-2018	30- <mark>4:</mark> 30
- I-	Book Club-3.0 extra-box			ben .
Online Homework	2. vocab I		ot	en
	3. vocab II		Op	en

7. After selecting "Open" you will be redirected to an OLS Homework page.

Please answer the questions in each of the text boxes for each individual question.

G



8. When you have completed all of the homework, please select "SUBMIT" or "SAVE."

Select "SUBMIT" if you are finished. Select "SAVE" if you are still working on the homework.

Answer:	
	/
SAVE SUBMIT	



how to access your

math club

homework

1. Select "Class Schedule / Homework" from

the Control Center.

lome > Control Center			Sally Logout
Control Center			
Profile	Class Schedule / Homework	Teacher Evaluation	
Placement Test	Invoice		



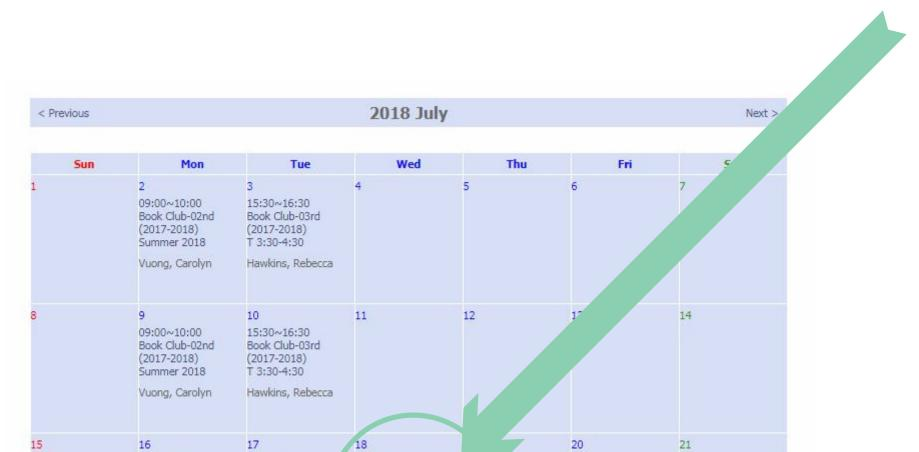
You will be redirected to the Faculty / Student Schedule page.

< Previous			2018 July			Next :
Sun	Mon	Tue	Wed	Thu	Fri	Sat
	2 09:00~10:00 Book Club-02nd (2017-2018) Summer 2018 Vuong, Carolyn	3 15:30~16:30 Book Club-03rd (2017-2018) T 3:30-4:30 Hawkins, Rebecca	4	5	6	7
8	9 09:00~10:00 Book Club-02nd (2017-2018) Summer 2018 Vuong, Carolyn	10 15:30~16:30 Book Club-03rd (2017-2018) T 3:30-4:30 Hawkins, Rebecca	11	12	13	14
.5	16 09:00~10:00 Book Club-02nd (2017-2018) Summer 2018 Vuong, Carolyn	17 15:30~16:30 Book Club-03rd (2017-2018) T 3:30-4:30 Hawkins, Rebecca	18 10:00~12:00 Math Club-02nd (2017-2018) Summer 2018 Vuong, Carolyn	19	20	21
22	23 09:00~10:00 Book Club-02nd (2017-2018) Summer 2018 Vuong, Carolyn	24 15:30~16:30 Book Club-03rd (2017-2018) T 3:30-4:30 Hawkins, Rebecca	25	26	27	28
29	30 09:00~10:00 Book Club-02nd (2017-2018) Summer 2018 Vuong, Carolyn	31 15:30~16:30 Book Club-03rd (2017-2018) T 3:30-4:30 Hawkins, Rebecca				



3. Go to the date of the class and select the specific class.

For the purpose of this manual, we will select the date of Wednesday, July 18th and select the class "10:00~12:00 Math Club-02 (2017-2018) Summer 2018."



	09:00~10:00 Book Club-02nd (2017-2018) Summer 2018 Vuong, Carolyn	15:30~16:30 Book Club-03rd (2017-2018) T 3:30-4:30 Hawkins, Rebecca	10:00~12:00 Math Club-02nd (2017-2018) Summer 2018 Vuong, Carolyn		
22	23 09:00~10:00 Book Club-02nd (2017-2018) Summer 2018 Vuong, Carolyn	24 15:30~16:30 Book Club-03rd (2017-2018) T 3:30-4:30 Hawkins, Rebecca	25 26	27	28
29	30 09:00~10:00 Book Club-02nd (2017-2018) Summer 2018 Vuong, Carolyn	31 15:30~16:30 Book Club-03rd (2017-2018) T 3:30-4:30 Hawkins, Rebecca			
					Total = 12 hrs



4. You will then be redirected to an OLS Class page.

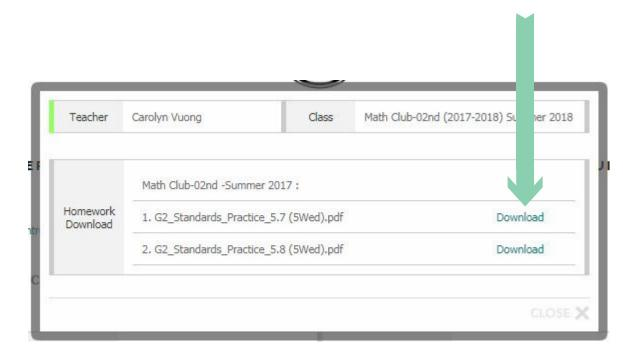
5. Select the "Next Week's Homework" button.

Class Name	Math Club-02nd (2° Summer 2018	Class date	2018-07-18
Teacher	le ing	Class Time	10:00 ~ 12:00

Lesson 5.7 and Lesson 5.8	problems and adding to find differences.	2018-07-18	
	* We had extra time so the students also worked on extra subtraction problems.	12010/07/101	

6. A new window will pop up.

7. Select the "download" button next to the assignment you wish to complete.



8. A new tab on your browsers will open which contains the homework you are required to print and complete.

→ C a s	interior interior interior interior	1 / 2	ework/Math%20Club/02nd%20/Summ 🛠 🗟		
100	Name		Lesson 5.7		
	Rewrite 2-Digit Subtraction		COMMON CORE STANDARD CC.2.NBT.5 Use place value understanding and properties of operations to add and subtract.		
	Rewrite the subtro Then find the diffe				
	ı. 35 — 19	2. 47 – 23	3. 55 - 28		
	· <u>—</u> .				

